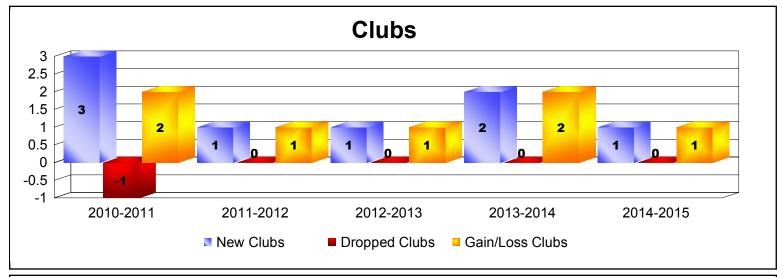
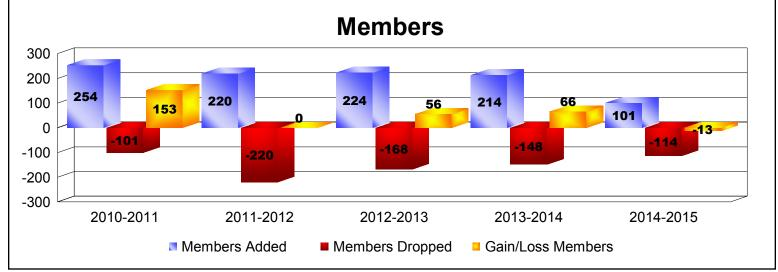
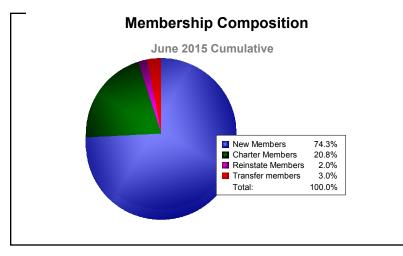
District 114 W

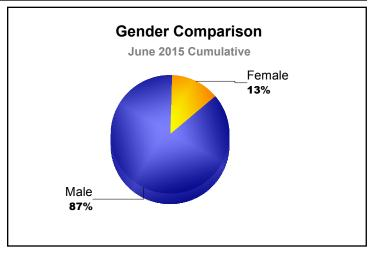
As of June 2015 Cumulative

Year	New Clubs	Dropped Clubs	Gain/ Loss Clubs	New Members	Charter Members	Reinstate Members	Transfer Members	Total Member Added	Total Members Dropped	Gain/ Loss Members
2010-2011	3	-1	2	172	82	0	0	254	-101	153
2011-2012	1	0	1	189	26	1	4	220	-220	0
2012-2013	1	0	1	130	37	44	13	224	-168	56
2013-2014	2	0	2	155	50	4	5	214	-148	66
2014-2015	1	0	1	75	21	2	3	101	-114	-13
Average	2	0	1	144	43	10	5	203	-150	52









MBR0065 Page 1 of 1 7/23/2015 9:09:07AM